## Edgar Filing: WHITMAN EDUCATION GROUP INC - Form 425

WHITMAN EDUCATION GROUP INC Form 425 April 16, 2003

Filed by Career Education Corporation

Pursuant to Rule 425 under the Securities Act

of 1933 and deemed filed pursuant to Rule 14a-12

under the Securities Exchange Act of 1934.

Subject Company: Whitman Education Group, Inc.

Commission File No. 1-13722

Date: April 16, 2003

The following slide show presentation was presented by Career Education Corporation to employees of Whitman Education Group on April 15, 2003 to discuss, and answer questions related to, the planned merger between Whitman Education Group and a wholly owned subsidiary of Career Education Corporation:


Except for the historical and present factual information contained herein, the matters set forth in this slide show, including statements as to the expected date of the closing of the merger, future financial and operating results, expected benefits and synergies of the merger, tax treatment of the merger, future opportunities and any other effect, result or aspect of the proposed transaction and any other statements identified by words such as anticipates, expects, projects, plans, will, and similar expressions are forward-looking statements within the meaning of the safe ha provisions of the Private Securities Litigation Reform Act of 1995. Such statements are based on information currently available to us and involve risks and uncertainties that could cause our actual growth, results, performance and business prospects and opportunities to differ materially from those expressed in, or implied by these statements. These risks and uncertainties include, but are not limited to, costs and difficulties related to the integration of acquired businesses, costs, delays, and any other difficulties related to the merger, failure of the parties to satisfy closing conditions, risks and effects of legal and administrative proceedings and governmental regulations, future financial and operational results, competition, general economic conditions, ability to manage and continue growth, and other risk factors relating to our industry and business as detailed in CEC s Annual Report on Form 10-K for the year ended December 31, 2002 and from time to time in each of CEC s and Whitman s reports filed with the SEC. CEC and Whitman disclaim any responsibility to update these forward-looking statements.


CEC and Whitman will file a proxy statement/prospectus concerning the proposed merger transaction with the SEC as soon as practicable. Whitman investors are urged to read the proxy statement/prospectus when it becomes available and any other relevant documents filed with the SEC because they will contain important information. After they have been filed, you will be able to obtain the documents free of charge at the website maintained by the SEC at www.sec.gov. In addition, you may obtain documents filed with the SEC by CEC free of charge by requesting them in writing from Career Education Corporation, 2895 Greenspoint Parkway, Suite 600 Hoffman Estates, Illinois 60195 Attention: Investor Relations Department, or by telephone at (847) 585-3899. You may obtain documents filed with the SEC by Whitman free of charge by requesting them in writing from Whitman Education Group, Inc., 4400 Biscayne Boulevard, Miami, Florida 33137, or by telephone at (800) 445-6108.

## Edgar Filing: WHITMAN EDUCATION GROUP INC - Form 425

Whitman, and its directors and executive officers may be deemed to be participants in the solicitation of proxies from the shareholders of Whitman in connection with the merger. Information about the directors and executive officers of Whitman and their ownership of Whitman stock is set forth in the proxy statement for Whitman s 2002 annual meeting of shareholders which was filed on July 15, 2002. Investors may obtain additional information regarding such participants interests in the merger by reading the proxy statement/prospectus when it becomes available.

Whitman investors should read the proxy statement/prospectus carefully when they become available before making any voting or investment decisions.





















































































































# **CAREER EDUCATION CORPORATION**

[LOGO]

#### Jack Larson

#### Chairman, President & CEO

CAREER EDUCATION CORPORATION

•	CEC	1/1:	nion	Statement
(	- H(	IVI19	รรากท	Statement

We are a dynamic educational services company committed to quality, career-focused learning led by passionate professionals who inspire individual worth and life long achievement.

CEC	History
-	I II StOI y

Founded in 1994, it has become one of the world s largest and fastest-growing providers of private, for-profit postsecondary education.

Annual internal revenue growth has averaged over 30 percent since the company was founded in 1994.

Since its initial public offering in 1998, the company has set new records for revenues and net income in every quarter

In 2001, CEC became the world s largest provider of culinary education.

During 2002, CEC generated the most revenue from on-campus locations compared to any group in the private, for-profit postsecondary education industry.

CEC s online programs are expanding rapidly fast becoming another major growth driver for CEC.

In 2002, CEC transplanted 15 new curricular programs to campuses throughout our system.
CEC launched a fifth core curriculum Health Education.
Enhanced CEC s infrastructure, evolving CEC s management into two operating group.
Colleges, Schools, and Universities Group
Online Education Group
5

Revenue (in millions)	
[CHART]	
	6

Net Income (in millions)	
[CHART]	
	7

Fall Student Population	
[CHART]	
	8

Strategic Growth Goal	
	[GRAPHICS]
	9

Two Operating Groups	Two	Operating	Groups
----------------------	-----	-----------	--------

Colleges, Schools and Universities Group

Le Cordon Bleu

International Academy of Design & Technology

Katharine Gibbs

College

American InterContinental University

Health Education

International

Online Education Group

American InterContinental University Online

Global System Onsite & Online

[GRAPHICS]

#### CEC s Competitive Advantage

Career-oriented curriculum

Diversification creates stable market demands:

Curriculum in multiple high-growth demand areas

Demographics in age and gender

Various

Geography

Strong marketing expertise

Excellent placement success

Technology innovation

Quality name brand institutions

#### Jake Gruver

#### President

Colleges, Schools & Universities Group

CEC Brand Names

[GRAPHICS]

#### Current Core Curricula

#### % Students

	Visual Communication	
[GRAPHICS]	And Design Technologies	41%
[GRAPHICS]	Business Studies	27%
[GRAPHICS]	Information Technology	16%
[GRAPHICS]	Culinary Arts	14%
[GRAPHICS]	Health Education	2%

Diversified Student Demographics	
Student Population by Age Group	
	[CHART]
50%/50% Male/Female	
	16

Diversified Degree Offerings	
Student Population by degree objective	
	[CHART]
	17

	[GRAPHICS]		
* Culinary Division			
** AIU Division			
*** Academy Division			
	18		

Divisions			
	[0	GRAPHICS]	
		19	

Culinary Division			
	[C	GRAPHICS]	
		20	

AIU Division

[GRAPHICS]

College Division	
	[GRAPHICS]
	22

IADT Division

[GRAPHICS]

Gibbs	Division

[GRAPHICS]

Health	Education	Division

[GRAPHICS]

#### Dr. Jon Coover

#### **Senior Vice President of Marketing**

High Impact Marketing			
CEC generated 1.7 million leads in 2002			
60% over 2001			
	27		

Media Source Examples		
	[GRAPHICS]	
	28	

onvert Leads to Enrollments
Specialized Admissions Efforts
pproximately 1,000 Professionals
Local Area
High School
Out-of-area
International
Internet
20

#### Automated Enrollment Center

#### [GRAPHICS]

**Branded Enrollment Centers** 

Virtual Campus Tours/Catalog

Multi-currency & multi-lingual

Enrollment Agreement

Candidate for Acceptance

CEC University Staff Development
CEC Online Courses
Faculty Development
Achieve Global/Managing Interpersonal Skills
Training at CEC
Regional, Divisional, Departmental Training
We have 7,000 employees worldwide:
4,000 faculty 1,000 marketing 2,000 administration
[GRAPHICS]
31

#### Dr. Pat Kapper

**Senior Vice President of Education** 

Mission Statement for Learning

Our mission is to serve students from diverse backgrounds, seeking to enhance their individual worth and professional potential, by delivering quality educational programs and services. Our faculty and staff are committed to promoting student success as measured by graduation and career achievement.

The Pride of Our System

18,600 Graduates in 2002 30% Growth

[GRAPHICS]

Our moral report card	
Recent placement rate 94.1%	
	[GRAPHICS]
Up from 92% in 2001	
	35

#### Placement for Success

200 Career Service Professionals focused on securing job orders

Students required to take a professional development class or attend seminars that discusses job search skills

Transferred proven marketing discipline to the career services department

Tec	hnol	ngv

New technologies are changing most Traditional college campuses. The conditions are finally right for these technologies on campus; the traditional classroom has found a powerful companion in Technology.

CEC s Virtual Job Fair

[GRAPHICS]

723 Employers 4,161 CEC Students/Alumni 116 Chat Rooms 2,500 Job posting 12 Hours

My Campus.Com Login Sample	
	[GRAPHICS]
	39

#### Jack Larson Chairman, President & CEO

Reinvestment		TO 1 4"	
Reinvectmeni	Ιın	Education	ì

Capital Expenditures are expected to be \$75 to \$80 million in 2003

[CHART]

#### Words of Wisdom

The student comes first

Ask for help if needed

Work with others

Take responsibility

Have a plan, work your plan

Share good and bad news

Keep moving forward

Quality comes first

Don t take things for granted

Use your resources wisely

Be ethical

#### How does Whitman compare to CEC?

	[LOGO]	[LOGO]
Calendar 2002 Revenue (millions) *	\$ 751 \$	105
Number of Campuses	51	22
Student Population	55,000	9,800
Core Curricula (Approx. % pop.):		
VisCom and Design	41%	NA
Business Studies	27%	12%
Information Technology	16%	19%
Culinary Arts	14%	NA
Health Education	2%	69%
Degrees Offered (Approx. % pop.):		
Diploma/Certificate	14%	70%
Associate s	54%	12%
Bachelor s/Master s/Doctoral	32%	18%

<sup>\*</sup> Excludes the Feb. 18, 03 acquisition of the INSEEC Group

Where Do V	Do We Go From Here?	
This means.	ans	
,	Working together	
;	Smooth transition	
	Business as usual	
(	Growth	
(	Opportunities	
	44	

QUESTIONS

[GRAPHICS]

[LOGO]

Turning Dreams Into Futures